Rental Rates For Lights and Poles





November 3, 2015




Table of Contents

<u>Description</u>	Page(s)
Table of Contents	3
Light are Available in Four Rate Classes	5
Lights Available for Rental:	
HPS Cutoff Street Lights - Gray (Light Types L11, L14, L16, L23)	6 & 7
HPS Cutoff Street Lights - Black (Light Types L24, L31, L32)	8 & 9
LED Cutoff Street Lights - Gray (Light Types L38, L39, L40, L41)	10 & 11
LED Cutoff Street Lights - Black (Light Types L42, L43, L44)	12 & 13
Flood Lights (Light Types L10, L12, L22)	14 & 15
Bronze Decorative Shoe Box Style Light (Light Type L15)	16 & 17
Round Cutoff Roadway Light (Light Type L17)	18 & 19
Domus Style (Light Type L27)	20 & 21
Cutoff Acorn (Light Type L35A, L36)	22 & 23
Renaissance Style (Light Type L33, L34)	24 & 25
Poles Available for Rental:	
Aluminum Poles (Pole Type P11)	26 & 27
Concrete Poles Pole Type P1, P9, P13, P16, P19)	28 & 29
Octagonal Concrete Poles (Pole Type P14, P17)	30 & 31
Fiberglass Poles (Pole Types P10)	32 & 33
Steel Poles (Pole Types P5, P7, P21)	34 & 35
Wood Poles (Pole Types P8, P12, P15, P18)	36 & 37

Revision Date: 11/3/15 Page 3 of 34

THIS PAGE LEFT BLANK Revision Date: 11/3/15

Page 4 of 38

Lights are Available in Four Rate Classes: (Note: The rates indicated in this document are for Class 3, Rental Light Rates- see below)

* Light Rate Classes:


All GRU Rental Lights covered under the "Light Rate Classes" listed below are owned by GRU. Lights installed behind a meter are private lights owned by the customer.

- 1) Public Street Light Rate Class: This class of light rates are lights used by a governmental body, mainly the City of Gainesville or Alachua County Board of Commissioners (Public Works) which pays the monthly rental rate. The monthly Public Street Light Rate includes all materials *including* wire, the cost of installation, maintenance and energy of the light(s). The rental rate for lights does not include the rental rate of a **pole to support the light. If a pole is necessary to support a rental light a separate pole rental rate shall be charged in addition to light rental rate. The monthly Pole Rental Rate includes all materials including wire, the cost of installation and maintenance of the pole(s). The pole shall also be rented under this same class.
- 2) Public Agency Light Rate Class: This class of light rates are lights used by a governmental body, mainly the City of Gainesville or Alachua County Board of Commissioners (Public Works), and the monthly rental rate is paid for by the Public Agency. The Public Agency monthly rate, which allows the agency to "Buy Down" the rental rate, includes the energy charge and normal maintenance cost ONLY. The rates for lights do not include the installation of **poles. The installation cost (materials, including wire, GRU engineering, construction cost and overheads) for lights and poles (if needed) shall be paid for up front by the governmental body responsible for the monthly rental charges prior to installation by GRU. The ownership of the lights and poles remains with GRU.
- 3) Rental Light Rate Class: This class of light rates are lights used by a commercial, industrial or residential customer where the monthly rental rate is paid for by the customer. The monthly Public Street Light Rate includes all materials *including wire*, the cost of installation, maintenance and energy of the light(s). The rental rate for lights does not include the rental rate of a **pole to support the light. If a pole is necessary to support a rental light a separate pole rental rate shall be charged in addition to light rental rate. The monthly Pole Rental Rate includes all materials including wire, the cost of installation and maintenance of the pole(s). The pole shall also be rented under this same class.
- 4) Rental Agency Light Rate Class: This class of light rates are lights used by a commercial, industrial or residential customer and the monthly rental rate is paid for by the customer. The Rental Agency monthly rate, which allows the agency to "Buy Down" the rental rate, includes the energy charge and normal maintenance cost ONLY. The rates for lights do not include the installation of **poles. The installation cost (materials, *including wire*, GRU engineering, construction cost and overheads) for lights and poles (if needed) shall be paid for up front by the customer responsible for the monthly rental charges prior to installation by GRU. The ownership of the lights and poles remains with GRU.
- * All Light Rate Classes do not include fuel adjustments, taxes or fees.
- ** GRU Rental Lights may be installed on GRU distribution poles or GRU Rental Light Poles ONLY.

Revision Date: 11/3/15 Page 5 of 38

Lights Available for Rental

HPS Cutoff Street Lights - Gray



Light Types L11, L14, L16 and L23

Cutoff Street Lights - Gray

Light Type L11 – 100 watt High Pressure Sodium (HPS) Cutoff Street Light, Color: Gray

GRU Stock Numbers: 43210-5 (Light), & 49983-8 (4 foot gray mounting arm)

<u>Rate</u>

Rental Rate: \$9.50

Light Type L14 – 150 watt High Pressure Sodium (HPS) Cutoff Street Light, Color: Gray

GRU Stock Numbers: 56935-6 (Light), & 52573-1 (10 foot gray mounting arm)

<u>Rate</u>

Rental Rate: \$10.00

Light Type L16 – 250 watt High Pressure Sodium (HPS) Cutoff Street Light, Color: Gray

GRU Stock Numbers: 78010-3 (Light), & 52573-1 (10 foot gray mounting arm)

Rate

Rental Rate: \$12.00

Light Type L23 – 400 watt High Pressure Sodium (HPS) Cutoff Street Light, Color: Gray

GRU Stock Numbers: 78015-4 (Light), & 52573-1 (10 foot gray mounting arm)

Rate

Rental Rate: \$15.25

Notes: 1) Required poles are charged separately

2) Rates DO NOT include Fuel Adjustment, Fees or Taxes

Revision Date: 11/3/15 Page 7 of 38



Light Types L24, L31 and L32

HPS Cutoff Street Lights - Black

Light Type L32 - 150 watt High Pressure Sodium (HPS) Cutoff Street Light

Color: Black

GRU Stock Numbers: 56940-2 (light), & 52578-2 (10 foot black mounting arm)

<u>Rate</u>

Rental Rate: \$18.50

Light Type L31 – 250 watt High Pressure Sodium (HPS) Cutoff Street Light

Color: Black

GRU Stock Numbers: 78025-1 (light), & 52578-2 (10 foot black mounting arm)

Rate

Rental Rate: \$19.25

Light Type L24 – 400 watt High Pressure Sodium (HPS) Cutoff Street Light

Color: Black

GRU Stock Numbers: 56960-7 (light), & 52578-2 (10 foot black mounting arm)

Rate

Rental Rate: \$20.75

Light Type L31 and L24 requires pole P14 or P17

Notes: 1) Required poles are charged separately

2) Rates DO NOT include Fuel Adjustment, Fees or Taxes

Revision Date: 11/3/15 Page 9 of 38

LED Cutoff Street Lights - Gray



Light Types L38, L39, L40 and L41

LED Cutoff Street Lights - Gray

Light Type L38 – 100 watt LED Equivalent Cutoff Street Light, Color: Gray

GRU Stock Numbers: 58101-1 (Light), & 49983-8 (4 foot gray mounting arm)

<u>Rate</u>

Rental Rate: \$19.35

Light Type L39 – 150 watt LED Equivalent Cutoff Street Light, Color: Gray

GRU Stock Numbers: 558106-2 (Light), & 52573-1 (10 foot gray mounting arm)

Rate

Rental Rate: \$20.83

Light Type L40 – 250 watt LED Equivalent Cutoff Street Light, Color: Gray

GRU Stock Numbers: 58121-6 (Light), & 52573-1 (10 foot gray mounting arm)

Rate

Rental Rate: \$24.01

Light Type L41 – 400 watt LED Equivalent Cutoff Street Light, Color: Gray

GRU Stock Numbers: 58131-3 (Light), & 52573-1 (10 foot gray mounting arm)

Rate

Rental Rate: \$28.72

Notes: 1) Required poles are charged separately

2) Rates DO NOT include Fuel Adjustment, Fees or Taxes

Revision Date: 11/3/15 Page 11 of 38

<u>LED Cutoff Street Lights – Black</u>



Light Types L42, L43 and L44

LED Cutoff Street Lights - Black

Light Type L42 - 150 watt LED Equivalent Cutoff Street Light, Color: Black

GRU Stock Numbers: 58112-7 (light), & 52578-2 (10 foot black mounting arm)

<u>Rate</u>

Rental Rate: \$20.83

Light Type L43 – 250 watt LED Equivalent Cutoff Street Light, Color: Black

GRU Stock Numbers: 58126-7 (light), & 52578-2 (10 foot black mounting arm)

Rate

Rental Rate: \$24.01

Light Type L44 – 400 watt LED Equivalent Cutoff Street Light, Color: Black

GRU Stock Numbers: 58136-4 (light), & 52578-2 (10 foot black mounting arm)

Rate

Rental Rate: \$28.72

Notes: 1) Required poles are charged separately

2) Rates DO NOT include Fuel Adjustment, Fees or Taxes

Revision Date: 11/3/15 Page 13 of 38

Flood Lights



Light Types L10, L12, and L22

Revision Date: 11/3/15 Page 14 of 38

Flood Lights

Light Type L12 - 250 watt High Pressure Sodium (HPS) Flood Light

GRU Stock Number: 41550-2

<u>Rate</u>

Rental Rate: \$11.50

Light Type L10 – 400 watt High Pressure Sodium (HPS) Flood Light

GRU Stock Number: 61575-7

Rate

Rental Rate: \$12.75

Light Type L22 – 400 watt Metal Halide (MH) Flood Light

GRU Stock Number: 49895-5

Rate

Rental Rate: \$13.75

Light Types L10, L15 and L22 mounted on concrete and wood poles not on octagonal concrete poles

Notes: 1) Required poles are charged separately

2) Rates DO NOT include Fuel Adjustment, Fees or Taxes

Revision Date: 11/3/15 Page 15 of 38



Light Type L15

Bronze Decorative Shoe Box Style Light

Light Type L15 - 150 watt High Pressure Sodium (HPS) Bronze Decorative Box Style Light

Color: Bronze

GRU Stock Number: 66116-3

<u>Rate</u>

Rental Rate: \$13.00

Light Type L15 mounted on concrete pole only and not on octagonal poles

Notes: 1) Required poles are charged separately

2) Rates DO NOT include Fuel Adjustment, Fees or Taxes

Revision Date: 11/3/15 Page 17 of 38

Round Cutoff Roadway Light



Light Type L17

Round Cutoff Roadway Light

Light Type L17 – 400 watt Metal Halide (MH) Round Cutoff Roadway Light

Color: Black

GRU Stock Number: 28852-7

<u>Rate</u>

Rental Rate: \$25.00

(Can be mounted two per pole)

Light Type L17 must be attached to P11 type pole

Notes: 1) Required poles are charged separately

2) Rates DO NOT include Fuel Adjustment, Fees or Taxes

Revision Date: 11/3/15 Page 19 of 38

Domus Style



Light Type L27

Domus Style

Light Type L27 - 100 watt High Pressure Sodium (HPS) Cutoff Light Domus Style Light

Color: Black

GRU Stock Numbers: 39256-1 (light) & 39261-8 (mounting arm)

Rate

Rental Rate: \$39.25

Light Type L27 attached to pole type P5 only

Notes: 1) Required poles are charged separately

2) Rates DO NOT include Fuel Adjustment, Fees or Taxes

Revision Date: 11/3/15 Page 21 of 38

Cutoff Acorn



Light Types L35A and L36

Cutoff Acorn

Light Type L35A – 100 watt High Pressure Sodium (HPS) Pedestrian Street Light Cutoff Acorn

Color: Black

GRU Stock Number: 35870-3

<u>Rate</u>

Rental Rate: \$36.75

Light Type L36 – 100 watt Metal Halide (MH) Pedestrian Street Light Cutoff Acorn

Color: Black

GRU Stock Number: 35885-1

Rate

Rental Rate: \$38.00

Light Type L35 and L36 attached to pole type P1 only

Notes: 1) Required poles are charged separately

2) Rates DO NOT include Fuel Adjustment, Fees or Taxes

Revision Date: 11/3/15 Page 23 of 38

Renaissance Style



Light Types L33 and L34

Renaissance Style

Light Type L33 – 200 watt High Pressure Sodium (HPS) Cutoff Street Light Renaissance II Style (2 ft. Arm)

Color: Black

GRU Stock Numbers: 26975-1 (light) and 26980-8 (2 foot mounting arm)

<u>Rate</u>

Rental Rate: \$41.50

Light Type L34 – 200 watt High Pressure Sodium (HPS) Cutoff Street Light Renaissance IV Style (4 ft. Arm)

Color: Black

GRU Stock Numbers: 26975-1 (light) and 26695-6 (arm)

<u>Rate</u>

Rental Rate: \$42.50

Light Type L33 and L34 attached to pole type P7 only

Notes: 1) Required poles are charged separately

2) Rates DO NOT include Fuel Adjustment, Fees or Taxes

Revision Date: 11/3/15 Page 25 of 38

Poles Available for Rental

Aluminum Poles



Pole Type P11

Aluminum Poles

Pole Type P11 – 30 ft. Aluminum Black Pole for Light Type L17

GRU Stock Number: 28862-4

<u>Rate</u>

Rental Rate: \$30.75

Note: Rates DO NOT include Fees or Taxes

Revision Date: 11/3/15 Page 27 of 38

Concrete Poles





Pole Type P1

Pole Types P9, P13, P16 and P19

Revision Date: 11/3/15 Page 28 of 38

Concrete Poles

Pole Type P1 – 10 ft. Direct Buried Decorative Black Concrete Pole

For use with light types 26, 29, and 30

GRU Stock Number: 65987-8

<u>Rate</u>

Rental Rate: \$15.00

Pole Type P9 - 30 ft. Concrete Pole

GRU Stock Number: 59262-5

<u>Rate</u>

Rental Rate: \$6.50

Pole Type P13 – 35 ft. Concrete Pole

GRU Stock Number: 59261-7

Rate

Rental Rate: \$6.75

Pole Type P16 - 40 ft. Concrete Pole

GRU Stock Number: 59800-3

Rate

Rental Rate: \$8.75

Pole Type P19 - 45 ft. Concrete Pole

GRU Stock Number: 31579-6

<u>Rate</u>

Rental Rate: \$9.25

Note: Rates DO NOT include Fees or Taxes

Revision Date: 11/3/15 Page 29 of 38

Octagonal Concrete Poles



Pole Type P14 and P17

Octagonal Concrete Poles

Pole Type P14 – 35 ft. Octagonal Black Concrete Pole

For use with light type 24, 31 and 32

GRU Stock Number: 49991-9

Rate

Rental Rate: \$18.25

Pole Type P17 - 40 ft. Octagonal Black Concrete Pole

For use with light type 24, 31 and 32

GRU Stock Number: 50001-1

Rate

Rental Rate: \$27.75

Note: Rates DO NOT include Fees or Taxes

Revision Date: 11/3/15 Page 31 of 38

Fiberglass Poles



Pole Type P10

Fiberglass Poles

Pole Type P10 - 30 ft. Fiberglass Break-a-way Pole

GRU Stock Number: 67811-2

<u>Rate</u>

Rental Rate: \$15.00

Note: Rates DO NOT include Fees or Taxes

Revision Date: 11/3/15 Page 33 of 38

Steel Poles





Pole Type P5

Pole Type P7

Revision Date: 11/3/15 Page 34 of 38

Steel Poles

Pole Type P5 – 18 ft. Steel Domus Black pole for Light Type L27

GRU Stock Number: 61398-3

<u>Rate</u>

Rental Rate: \$22.00

Pole Type P7 - 26 ft. Steel Renaissance Black Pole for Light Type L33 and L34

GRU Stock Number: 26950-6


Rate

Rental Rate: \$35.50

Note: Rates DO NOT include Fees or Taxes

Revision Date: 11/3/15 Page 35 of 38

Wood Poles



Poles P8, P12, P15, and P18

Revision Date: 11/3/15 Page 36 of 38

Wood Poles

Pole Type P8 – 30 ft. wood Pole

GRU Stock Number: 63741-6

Rate

Rental Rate: \$4.50

Pole Type P12 - 35 ft. wood Pole

GRU Stock Number: 77306-9

<u>Rate</u>

Rental Rate: \$4.75

Pole Type P15 - 40 ft. wood Pole

GRU Stock Number: 55284-4

<u>Rate</u>

Rental Rate: \$5.00

Pole Type P18 - 45 ft. Wood Pole

GRU Stock Number: 13952-1

<u>Rate</u>

Rental Rate: \$15.00

Note: Rates DO NOT include Fees or Taxes

Revision Date: 11/3/15 Page 37 of 38

THIS PAGE LEFT BLANK Revision Date: 11/3/15 Page 38 of 38